

Check In/Out Guide

Checking in/out of areas can be done by telephone or on the Fort Pickett iSportsman website. You will need your Fort Pickett iSportsman permit number and your PIN number to use the telephone functionality The Fort Pickett iSportsman telephone service can be reached at: 1-866-471-0225

This guide will walk you through the basics of the iSportsman checkin/checkout **online** procedures. These instructions assume that you have already successfully set up an account and purchased the required permits. If you have not yet set up an account and purchased permits, please see the presentation outlining the registration process first.

Check In/Out:

Check In/Out Reservations Areas - Maps - Activity Info and Regulations - FAQ My Account - News

Welcome to the Fort Pickett iSportsman Service

Please reference the Fort Pickett iSportsman Startup Guide to help you through the registration process. Please click on the Register tab to create an iSportsman user profile. This is the first step for using iSportsman for recreational access on Fort Pickett. If you currently have an active/valid Fort Pickett Hunting/Fishing Permit, please come by the game check station for validation of your existing permit and further instructions. Please call **434-292-2618** to ensure that staff will be available at the time you plan to validate your permit.

To begin, click on the "Check In/Out Reservations" tab

6

-Sportsman

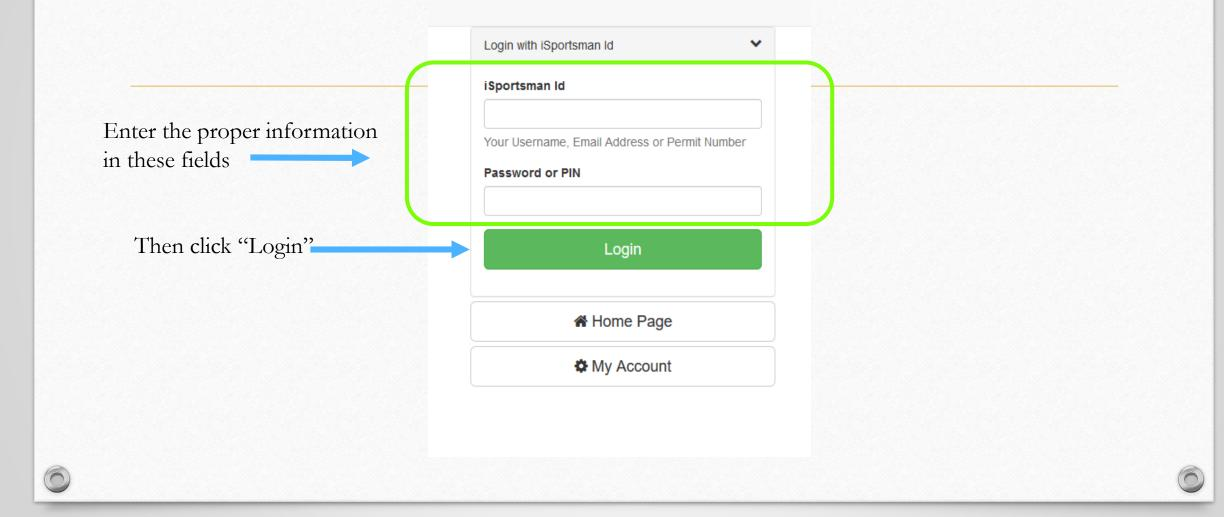
Register

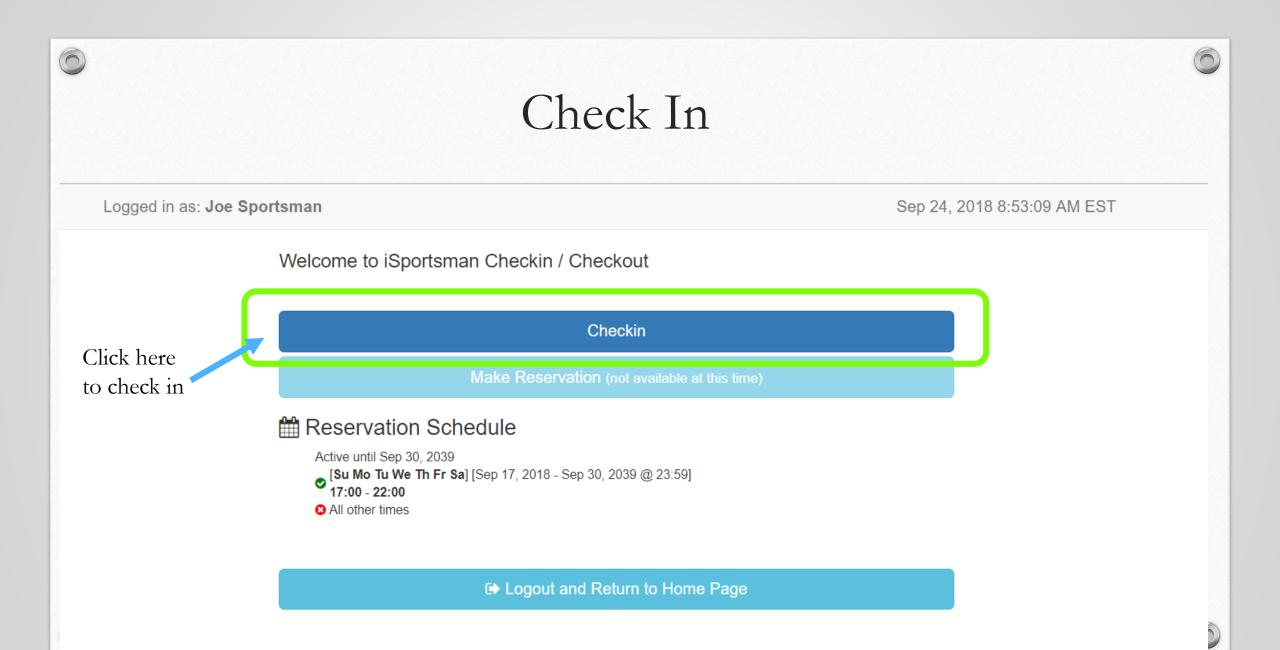


ATTENTION ALL FIREWOOD PARTICIPANTS: Please read the 2018-2019 Firewood Program Regulations prior to purchasing your Fort Pickett Firewood Permit. It is your responsibility to read and understand these regulations in thier enritety. If you need assistance or clarification please contact the Forestry Office: 434-292-8428 Copyright © 2013-2018 iSportsman



Check In/Out:





Select Activity

Now, select the activity you would like to participate in today.

0

0





Accept Acknowledgments

Acknowledgement

0

Firewood Permit Requirements

I HAVE READ AND UNDERSTAND THE MTC FORT PICKETT FIREWOOD PERMIT RULES AND REGULATIONS.



Acknowledgement

Firewood Check In/Out Reminder

Accompanying Permit Holders must be checked in as a participant by the Firewood Permit Holder at the time of check in, however checkout must be completed separately.





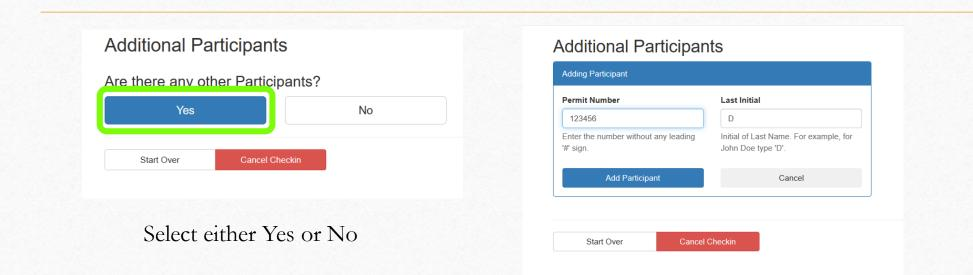
Now, we need to select the specific area we would like to collect firewood in; choose area 11 Firewood Cutting

-		
So	loct	Aroa
Se	ieci	Area

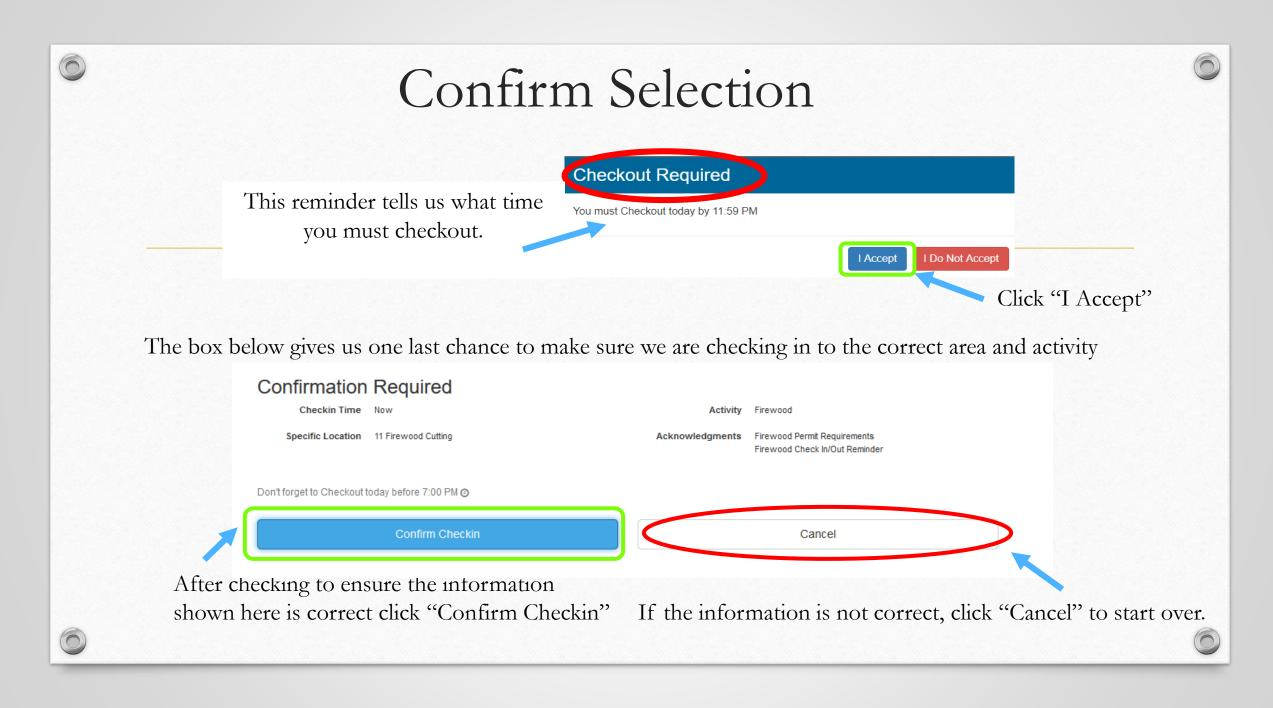
OHA-D Firewood Cutting		
OHA-A Firewood Cutting	OHA-B FIrewood Cutting	OHA-C Firewood Cutting
54 Firewood Cutting	55 Firewood Cutting	60 Firewood Cutting
51 Firewood Cutting	52 Firewood Cutting	53 Firewood Cutting
47 Firewood Cutting	48 Firewood Cutting	50 Firewood Cutting
44 Firewood Cutting	45 Firewood Cutting	46 Firewood Cutting
41 Firewood Cutting	42 Firewood Cutting	43 Firewood Cutting
14 Firewood Cutting	21 Firewood Cutting	40 Firewood Cutting
11 Firewood Cutting	12 Firewood Cutting	13 Firewood Cutting

Additional Participants

0



If you select Yes, you will then add the participants permit number and first initial of Last Name



Checkin is complete!

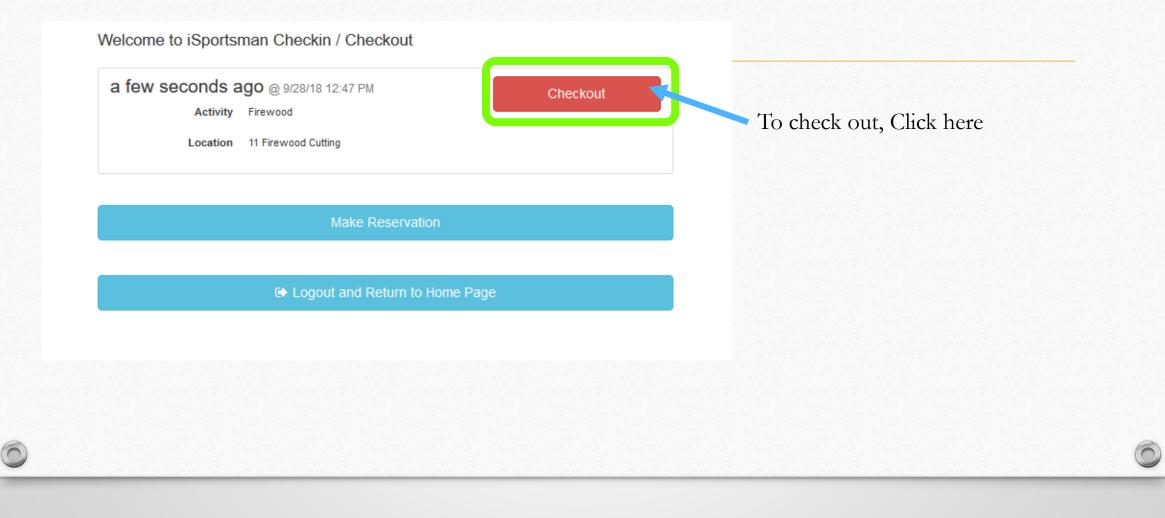
You are now ready to collect Firewood in Area 11!

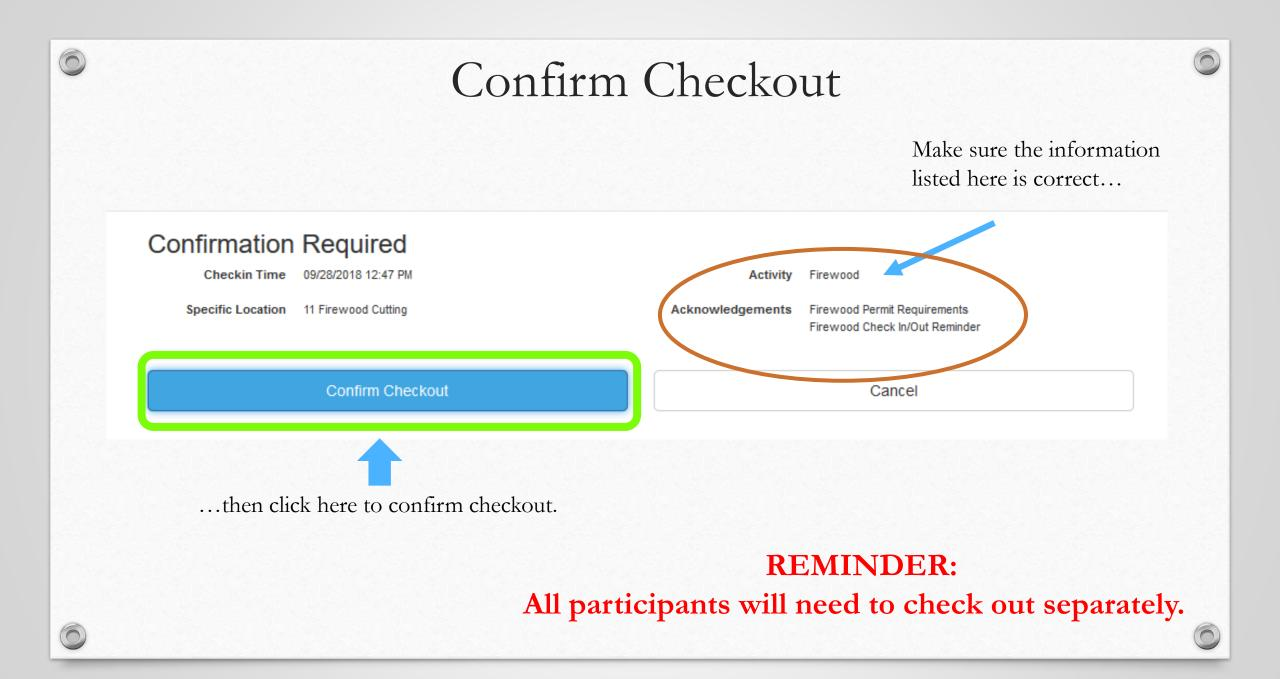
Now that you know how to check in before you head out, let's go over how to check out when you are done.



Checkout

Follow the first two steps for check in/out from the previous slides in order to to arrive at this page





Congratulations! You have now completed a successful checkout.

Questions?

Please contact the Forestry Office with any questions you have concerning the iSportsman service. (434)292-8428

